Avenue Metro Suspended Vitality













Suspended, Hexaprism, Organic Response, White



Suspended, Pod, Corner, White

Suspended, Hexaprism, Corner, White

Overview

Avenue Metro Vitality's modular design and replaceable components make upgrades and regeneration possible. Designed for circular buildings of the future it is supported by independent accreditation achieving Cradle to Cradle® certification at the bronze level along with a material passport to aid reuse, regeneration and recycling at the end of the product's life.

Optics

- Opal optic for general, circulation and feature areas
- Hexaprism and Pod optics for visual comfort and optimum glare control in office environments and EN12464-1 and LG compliant schemes
- TP(a) rated polycarbonate diffusers
- White pod optic (RAL 9003)
- 4000K 'cool' white LEDs
- Ra80 standard, Ra90 available on request
- E-Light LEDS
- Medium (Hexaprism and Pod) and high (Opal) outputs available
- Typical lumens per metre (based on 3m luminaire length:)
 - Pod Medium Output 2300 lumens
 - Hexaprism Medium Output 2120 lumens
 - Opal High Output 3645 lumens

Luminaire Outputs

	Pod	Hexaprism	Opal				
		(Mariliana Oscinasi)	(Illight Operation)				
	(Medium Output)	(Medium Output)	(High Output)				
1250mm	2875lm	2520lm	4355lm				
	(24.6W)	(22.9W)	(38W)				
1500mm	3450lm	3020lm	5072lm				
	(28.7W)	(27W)	(40W)				
2000mm	4600lm	4240lm	7290lm				
	(40.8W)	(36.7W)	(59W)				
3000mm	6900lm	6040lm	10142lm				
	(56W)	(53W)	(80.5W)				
Emergency Outputs							
	Pod	Hexaprism	Opal				
	300lm	270lm	360lm				
2							

Body

- Modular design to support future upgrades and regeneration
- IP20
- · Extruded aluminium body with die cast end caps
- Through wiring for simple electrical connection
- Integral emergency options; 3 hour and addressable COMEPS, using Lithium Ion Phosphate batteries
- Body lengths up to 3m, a 1.25m body allows any length over 2m to be achieved in 0.25m increments
- Corner units for creating signature shapes*
- Optional integral Organic Response® wireless sensor that communicates with its neighbouring luminaires, automatically controlling light across the area†
- Suspension kit (1.5m drop) supplied separately
- · End caps and continuous joining kits supplied separately
- For suspended without uplight see Avenue Metro Surface Vitality
- Recessed and surface options also available

Accessories

- White End Cap Kit (Pair) AOPENDCW
- Continuous Mounting Kit AOCMOKIT
- Suspension Kit AOSUSKIT
- 1000mm Infill White AOP1000INFW
- 1250mm Infill White AOP1250INFW
- 1500mm Infill White AOP1500INFW
- 2000mm Infill White AOP2000INFW

* Corner units for the Pod optic system are blank infills and not illuminated

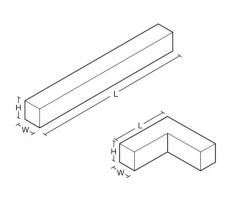
† Every luminaire within an area to be controlled must have an integral **Organic Response®** detector. Wall switch and dongle are also available (supplied separately)

Note: DALI luminaires require 1 DALI address per driver. COMEPS addressable emergency variants will require an additional DALI address.

LED Performance

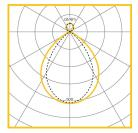
Colour Temp	RA (CRI)	Colour consistency
3000K	>80	MacAdam 3 SDCM

Dimensions




1.25m1250801005.05.51.5m1500801006.06.52m2000801007.58.03m30008010011.512.0Corner520801004.04.5End Cap10801000.1-1m Infill1000801002.7-1.25m Infill1250801003.3-2m Infill1500801005.3-	VERSION	L	W	Н	KG	KG(EM)
2m2000801007.58.03m30008010011.512.0Corner520801004.04.5End Cap10801000.1-1m Infill1000801002.7-1.25m Infill1250801003.3-1.5m1500801004.0-	1.25m	1250	80	100	5.0	5.5
3m30008010011.512.0Corner520801004.04.5End Cap10801000.1-1m Infill1000801002.7-1.25m Infill1250801003.3-1.5m1500801004.0-	1.5m	1500	80	100	6.0	6.5
Corner520801004.04.5End Cap10801000.1-1m Infill1000801002.7-1.25m Infill1250801003.3-1.5m1500801004.0-	2m	2000	80	100	7.5	8.0
End Cap10801000.1-1m Infill1000801002.7-1.25m Infill1250801003.3-1.5m1500801004.0-	3m	3000	80	100	11.5	12.0
1m Infill1000801002.7-1.25m Infill1250801003.3-1.5m1500801004.0-	Corner	520	80	100	4.0	4.5
1.25m Infill1250801003.3-1.5m1500801004.0-	End Cap	10	80	100	0.1	-
1.5m 1500 80 100 4.0 -	1m Infill	1000	80	100	2.7	-
	1.25m Infill	1250	80	100	3.3	-
2m Infill 2000 80 100 5.3	1.5m	1500	80	100	4.0	-
	2m Infill	2000	80	100	5.3	

Photometric Performance



Suspended Pod LED 4000K LOR = 100% SHR MAX = 1.45



Suspended Prismatic LED 4000K LOR = 100% SHR MAX = 1.51



Suspended Opal LED 4000K LOR = 100% SHR MAX = 1.52

To Specify

Suspended linear LED system with integral uplight and a modern minimalist aesthetic and TP(a) optic. 80% downlight, 20% uplight ratio. Modular options for creating clean continuous lines of light or as a stand-alone luminaire for use in multi-functional spaces. End caps and joining kits to be supplied separately - as Whitecroft Lighting AVENUE METRO VITALITY