# Cascade Flex Tunable White



Sustainable direct/indirect modular recessed luminaire with Tunable White functionality, encouraging the well being of building occupants













1200 x 300mm

#### Overview

Designed with a circular approach the Cascade Flex is a new generation of recessed luminaire. Careful consideration has been given to the materials used and the effect they have on people and the environment. The luminaire features a replaceable central cartridge which can be returned, refurbished and reused multiple times ensuring that the materials remain in use without a sacrifice to the luminaires performance, before eventually being recycled at the end of its life.

Cascade Flex Tunable White offers a range of colour temperatures when, combined with lighting controls, gives the user flexibility of light source colour from warm to cool and adjustable throughout the working day.

### **Optics**

- Tunable White: average 4195 lumens (38W)\*
- Central optic square or rectangular LED module that utilises intermediate brightness zone technology through application of flat centre strip and innovative bevelled canopy sides
- The unique optic design creates a graduating light output from the centre to the sides, eliminating harsh contrast created by flat panel LED modules.
- Central pod optic for areas where higher levels of glare control are required, such as offices and classrooms
- Tunable white LED light engine ranging from 2732K to 6332K
- \* Output and wattage based on average for all colour temperatures.

  These figures will vary between 4088 4294 lumens (37 41W) depending on colour temperature used

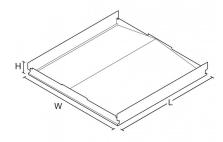
#### Body

- Steel body finished in reflective white
- Suitable for a range of ceilings:
  - 600 x 600mm Exposed Tee (584 x 584mm Ref 'XT')
  - 600 x 600mm Spring Tee (599 x 599mm Ref 'ST')
  - 600 x 600mm Plasterboard (use 'XT' version with 'SFTPBF' frame accessory)
  - 1200 x 300mm (1194 x 297mm SAS 330)
- IP44 from front face
- Suitable for networked, DALI addressable rooms or buildings
- DALI DT8 standard drivers
- Seperate system components are required such as a scene plate. Please refer to tunable controls
- Can be used with MSU Kit for Mental Health Medium Secure Unit & Anti-Ligature applications

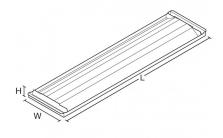
#### Order codes

		B50				
Description	Order Code	LL/CW	L70	L80	L90	
Tunable White 600 x 600mm Exposed Tee	C6PTE3XT	109	> 100k	> 100k	51k	
Tunable White 600 x 600mm Spring Tee	C6PTE3ST	109	> 100k	> 100k	51k	
Tunable White 1200 x 300mm SAS 330	C12PTE3	114	> 100k	> 100k	51k	
Tunable White requires separate controls, see Tunable Controls for details						

## **Dimensions**

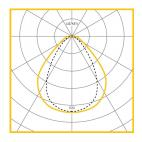


VERSION	L	W	Н	KG
Exposed Tee	584	584	69	4.0
Spring Tee	599	599	83	4.0



VERSION	L	W	Н	KG
SAS 330	1194	297	68	5.5

# Photometric Performance



Tunable White, 4100 lm, Pod Optic LOR = 100% SHR MAX = 1.53

# To Specify

Recessed modular luminaire with strong visual differentiation using a central linear optic. The light engine cartridge is easily replaced without tools for simple future upgrades and replacement ensuring a sustainable lighting solution - as Whitecroft Lighting CASCADE FLEX TUNABLE WHITE